



AUTOSWATH ADJUST

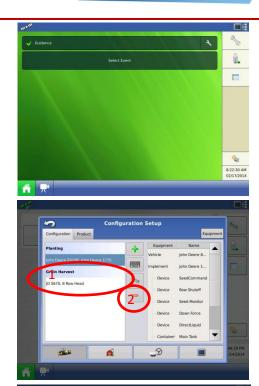
1. From the Home Screen press the Wrench

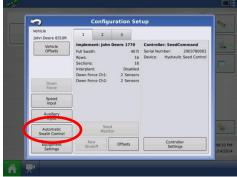
 Click on current configuration to highlight in dark blue (i.e. planter if you are planting), and press on the *Wrench* in the middle of the screen

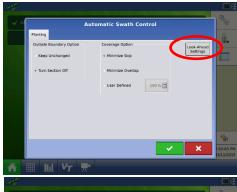
3. Click on Automatic Swath Control.

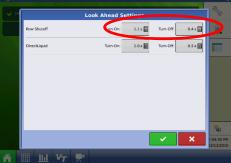
4. Press the Look Ahead Settings Button.

 You will find a set of Look-Ahead numbers for each controller. Adjust desired number per instructions on AutoSwath cheat sheet. Press the Green Checkmark to save.














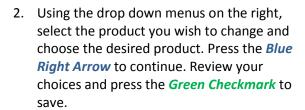
Chris: 641-751-3936 Mike: 641-425-8384 Alec: 641-257-7989

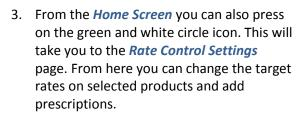


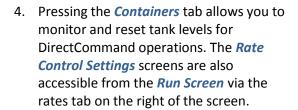


Changing Products

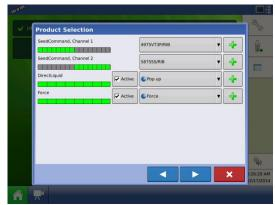
 From the Home Screen press and highlight one of the products listed under the Products tab. This will take you to the product selection menu.



















Chris: 641-751-3936 Mike: 641-425-8384 Alec: 641-257-7989